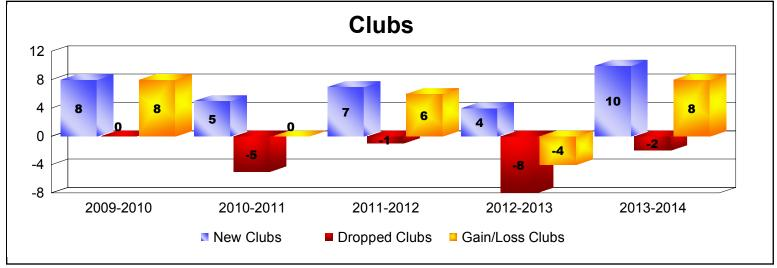
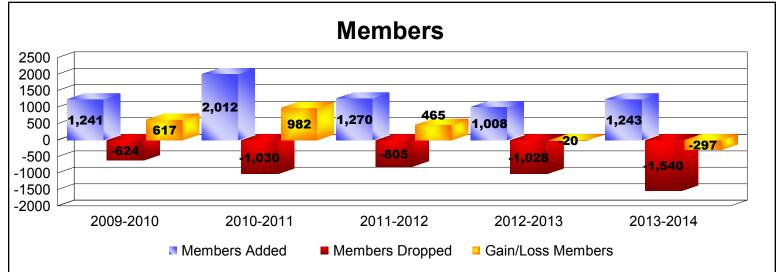
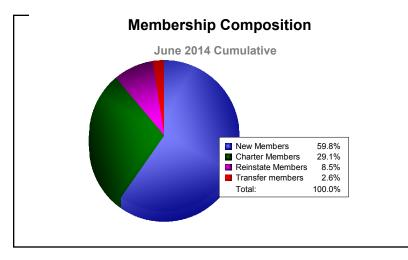
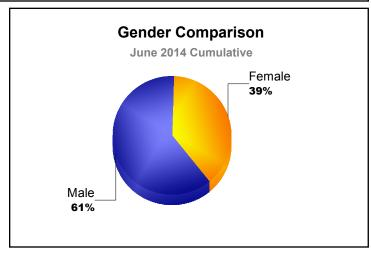
District 323A3 As of June 2014 Cumulative

Year	New Clubs	Dropped Clubs	Gain/ Loss Clubs	New Members	Charter Members	Reinstate Members	Transfer Members	Total Member Added	Total Members Dropped	Gain/ Loss Members
2009-2010	8	0	8	1023	177	32	9	1241	-624	617
2010-2011	5	-5	0	1782	111	109	10	2012	-1030	982
2011-2012	7	-1	6	890	227	138	15	1270	-805	465
2012-2013	4	-8	-4	861	103	37	7	1008	-1028	-20
2013-2014	10	-2	8	743	362	106	32	1243	-1540	-297
Average	7	-3	4	1060	196	84	15	1355	-1005	349









MBR0065 Page 1 of 1 9/2/2014 12:30:28PM